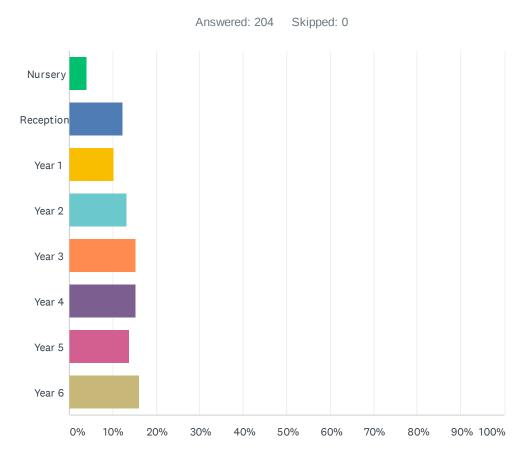
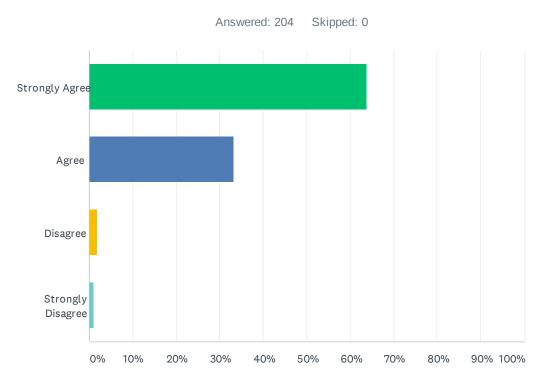
Q1 Which year group is your child in? (if more than one child please choose the oldest child's year group)



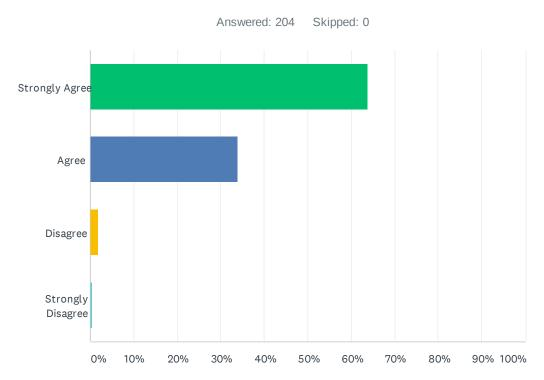
ANSWER CHOICES	RESPONSES	
Nursery	3.92%	8
Reception	12.25%	25
Year 1	10.29%	21
Year 2	13.24%	27
Year 3	15.20%	31
Year 4	15.20%	31
Year 5	13.73%	28
Year 6	16.18%	33
TOTAL		204

Q2 My child is happy at school



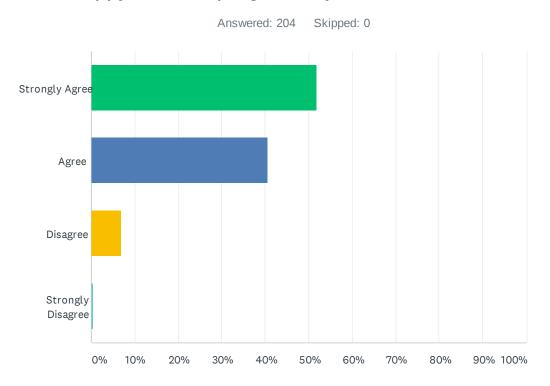
ANSWER CHOICES	RESPONSES
Strongly Agree	63.73% 130
Agree	33.33% 68
Disagree	1.96% 4
Strongly Disagree	0.98% 2
TOTAL	204

Q3 My child feels safe at school



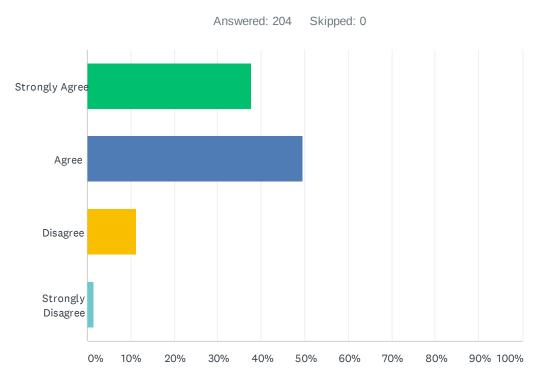
ANSWER CHOICES	RESPONSES	
Strongly Agree	63.73%	130
Agree	33.82%	69
Disagree	1.96%	4
Strongly Disagree	0.49%	1
TOTAL	2	204

Q4 I am happy with the progress my child makes at this school



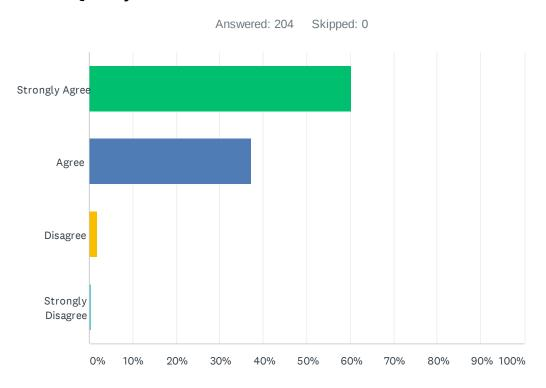
ANSWER CHOICES	RESPONSES	
Strongly Agree	51.96%	106
Agree	40.69%	83
Disagree	6.86%	14
Strongly Disagree	0.49%	1
TOTAL		204

Q5 The school tells me about my child's progress regularly through the year



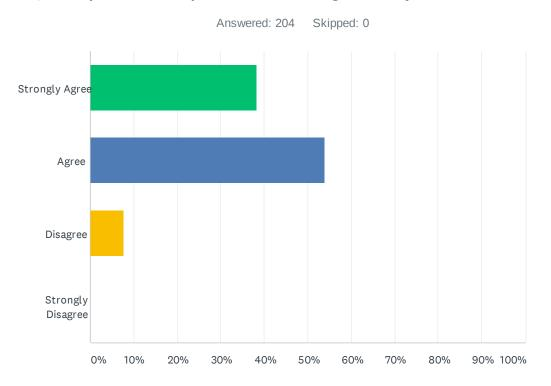
ANSWER CHOICES	RESPONSES	
Strongly Agree	37.75%	77
Agree	49.51%	101
Disagree	11.27%	23
Strongly Disagree	1.47%	3
TOTAL		204

Q6 My child is well looked after at this school



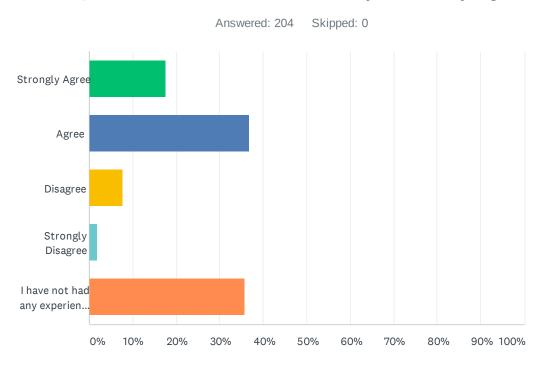
ANSWER CHOICES	RESPONSES	
Strongly Agree	60.29%	123
Agree	37.25%	76
Disagree	1.96%	4
Strongly Disagree	0.49%	1
TOTAL		204

Q7 Pupils at Coopers Lane are generally well behaved



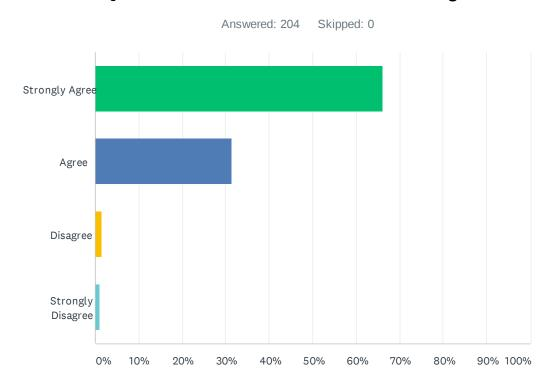
ANSWER CHOICES	RESPONSES	
Strongly Agree	38.24%	78
Agree	53.92% 1	110
Disagree	7.84%	16
Strongly Disagree	0.00%	0
TOTAL	2	204

Q8 This school deals effectively with bullying



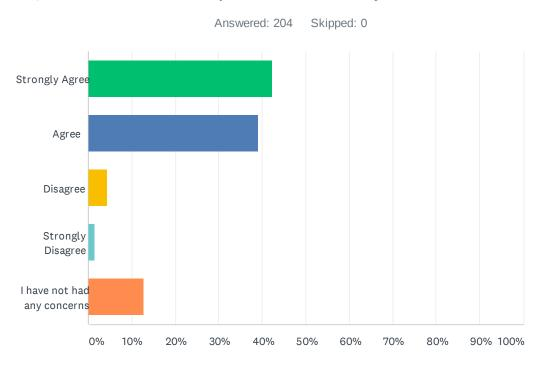
ANSWER CHOICES	RESPONSES	
Strongly Agree	17.65%	36
Agree	36.76%	75
Disagree	7.84%	16
Strongly Disagree	1.96%	4
I have not had any experience of bullying at this school	35.78%	73
TOTAL		204

Q9 This school is well led and managed



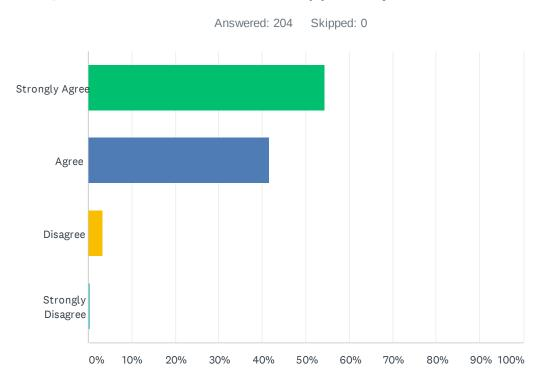
ANSWER CHOICES	RESPONSES	
Strongly Agree	66.18%	5
Agree	31.37%	4
Disagree		3
Strongly Disagree	0.98%	2
TOTAL	20	4

Q10 This school responds well to any concerns I raise



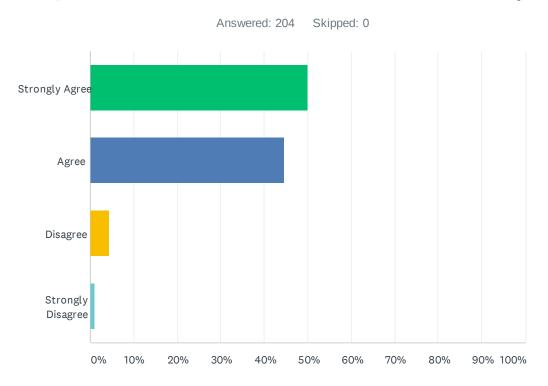
ANSWER CHOICES	RESPONSES	
Strongly Agree	42.16%	86
Agree	39.22%	80
Disagree	4.41%	9
Strongly Disagree	1.47%	3
I have not had any concerns	12.75%	26
TOTAL		204

Q11 I understand how to support my child at home



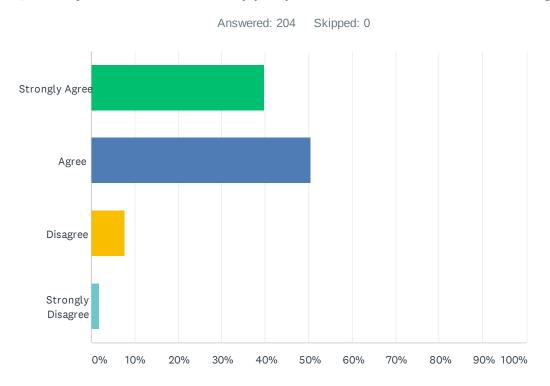
ANSWER CHOICES	RESPONSES	
Strongly Agree	54.41%	111
Agree	41.67%	85
Disagree	3.43%	7
Strongly Disagree	0.49%	1
TOTAL		204

Q12 The school communicates with me effectively



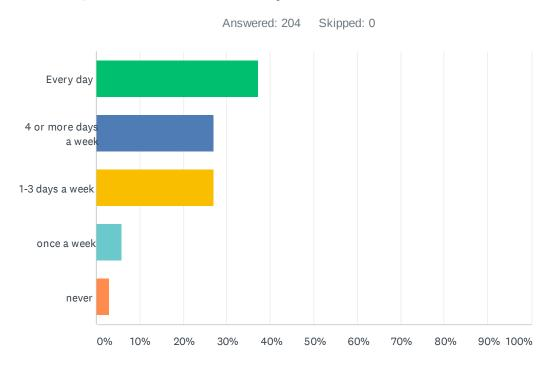
ANSWER CHOICES	RESPONSES	
Strongly Agree	50.00%	102
Agree	44.61%	91
Disagree	4.41%	9
Strongly Disagree	0.98%	2
TOTAL		204

Q13 My child receives appropriate homework for their age



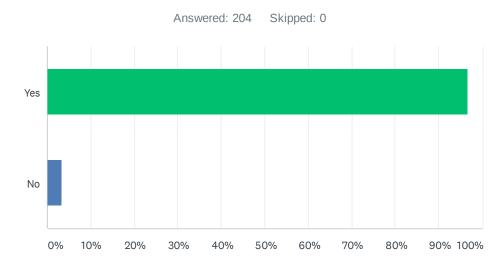
ANSWER CHOICES	RESPONSES	
Strongly Agree	39.71%	81
Agree	50.49%	103
Disagree	7.84%	16
Strongly Disagree	1.96%	4
TOTAL		204

Q14 How often does your child read at home?



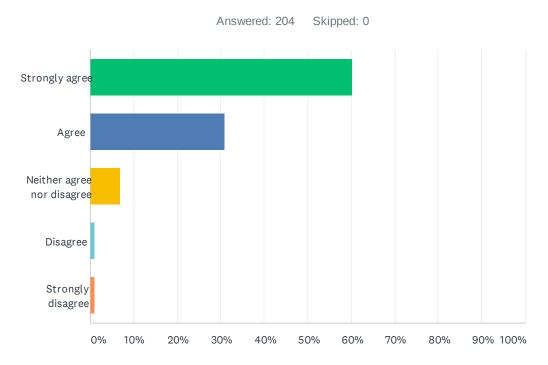
ANSWER CHOICES	RESPONSES	
Every day	37.25%	6
4 or more days a week	26.96%	5
1-3 days a week	26.96% 55	5
once a week	5.88%	2
never	2.94%	6
TOTAL	20	4

Q15 I would recommend this school to another parent



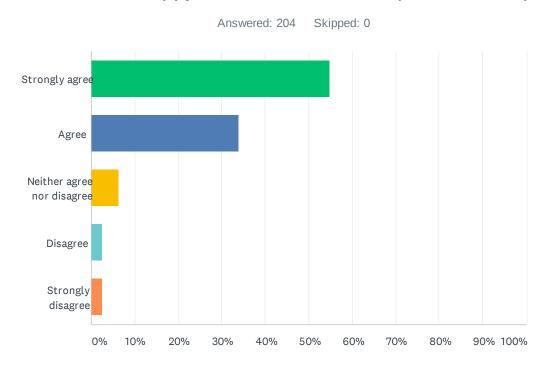
ANSWER CHOICES	RESPONSES	
Yes	96.57%	197
No	3.43%	7
TOTAL		204

Q16 COVID: Communication has been good. We have been kept well informed throughout the pandemic.



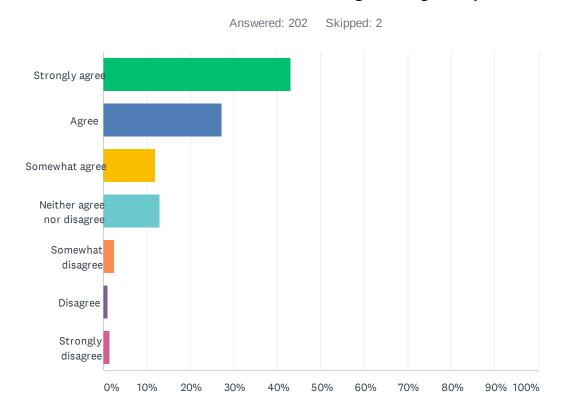
ANSWER CHOICES	RESPONSES
Strongly agree	60.29% 123
Agree	30.88% 63
Neither agree nor disagree	6.86% 14
Disagree	0.98%
Strongly disagree	0.98%
TOTAL	204

Q17 COVID: I am happy with the school's response to the pandemic



ANSWER CHOICES	RESPONSES	
Strongly agree	54.90%	112
Agree	33.82%	69
Neither agree nor disagree	6.37%	13
Disagree	2.45%	5
Strongly disagree	2.45%	5
TOTAL		204

Q18 COVID: The school has demonstrated positive awareness about my child's mental health and wellbeing during the pandemic



ANSWER CHOICES	RESPONSES	
Strongly agree	43.07%	87
Agree	27.23%	55
Somewhat agree	11.88%	24
Neither agree nor disagree	12.87%	26
Somewhat disagree	2.48%	5
Disagree	0.99%	2
Strongly disagree	1.49%	3
TOTAL		202